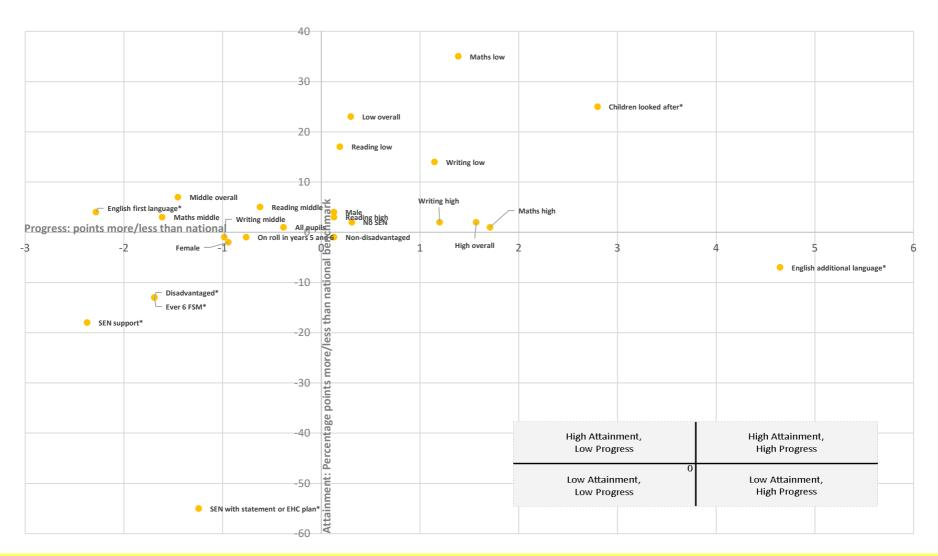
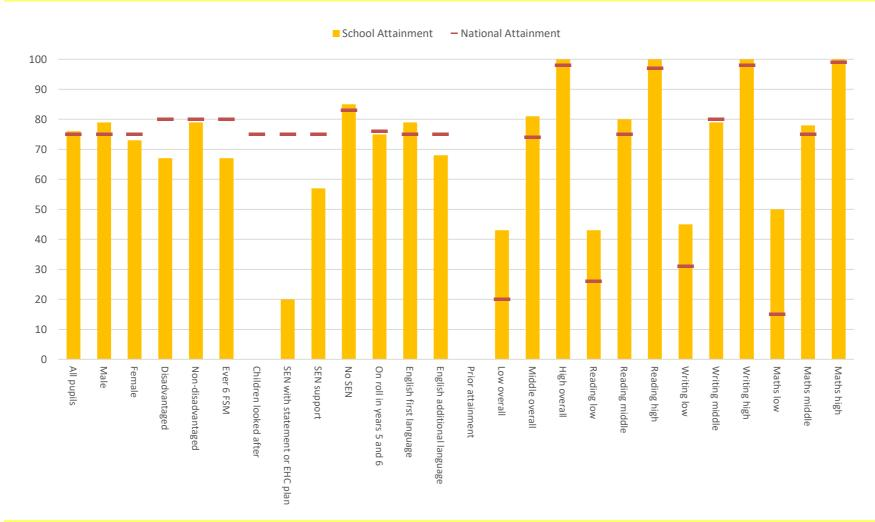
Fictional Primary School - 2017 Provisional ASP Analysis KS2 Reading Attainment vs National Benchmark* against Progress



^{*} Note that the following are not compared to the performance of pupils nationally in the same group: Disadvantaged & Ever 6 FSM are compared to non-disadvantaged; Children Looked After are compared to non-disadvantaged; Children Looked After; SEN Statement/EHCP, SEN Support, English First Language and English as Additional Language are all compared to All Pupils.

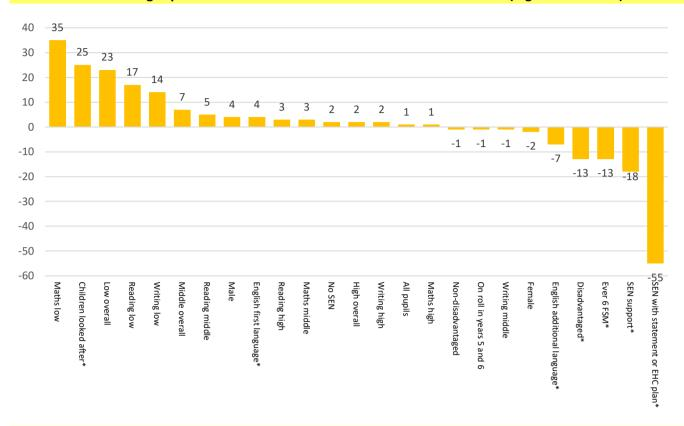
Fictional Primary School - 2017 Provisional ASP Analysis KS2 Reading Attainment vs National Benchmark*



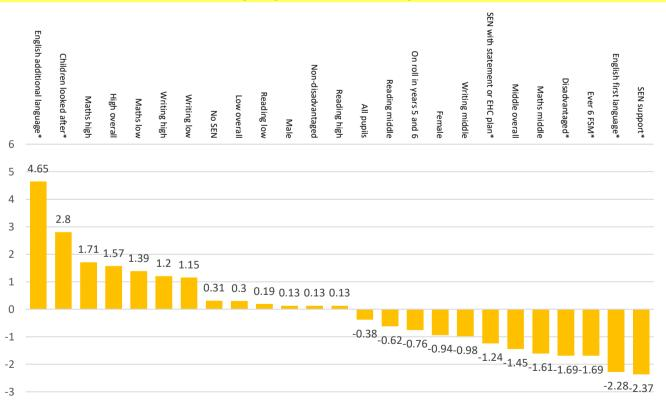
^{*} Note that the following are not compared to the performance of pupils nationally in the same group: Disadvantaged & Ever 6 FSM are compared to non-disadvantaged; Children Looked After are compared to non-Children Looked After; SEN Statement/EHCP, SEN Support, English First Language and English as Additional Language are all compared to All Pupils.

Fictional Primary School - 2017 Provisional ASP Analysis

KS2 Reading Expected or Above Performance vs National Benchmark* (highest to lowest)



KS2 Reading Progress Performance (highest to lowest)



^{*} Note that the following are not compared to the performance of pupils nationally in the same group: Disadvantaged & Ever 6 FSM are compared to non-disadvantaged; Children Looked After; SEN Statement/EHCP, SEN Support, English First Language and English as Additional Language are all compared to All Pupils.